# 創爲精密材料股份有限公司

### AMT PRODUCT STANDARD

Doc No:	AS-09532-A2	Doc Rev: 2.0
Title:	SPECIFICATIONS OF ANALOG RESISTIVE	Released:
	TOUCH SCREEN	Apr.6,2006
	Part Number: 9532 Rev.A	Page. 1 of 7

Analog Touch Screen Specification

Manufacture: Apex Material Technology Corp.

Part No.: 9532 Rev.A

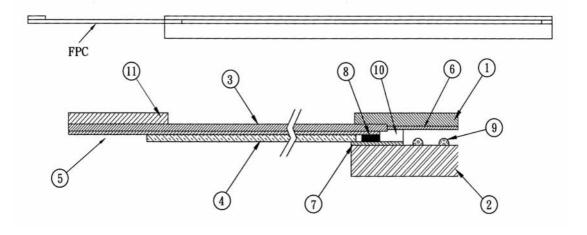
#### 1. Mechanical Dimensions and Construction

1.1 General: Analog Resistive touch screen is laminated by ITO PET to ITO glass.

#### 1.2 Construction:

Item	Description	Material	Remarks
	ITO PET	ITO PET Film	Anti-glare coating
1	(Top layer)		Surface hardness: 3H
			Resistance: 300~600 \tilde{\sum}
2	ITO Patterned Glass	1.1mm ITO Glass	Resistance: $300\sim600\Omega/\Box$
	(Bottom layer)		
3	Tail Base	Polyimide	Separated Tail
4	Tail Coverlay	Polyimide	
5	Conductor	Copper	
6	Top layer circuit	Silver ink	
7	Bottom layer circuit	Silver ink	
8	Layer to layer contacted	Silver ink	
9	Dot spacer	UV ink	
10	Isolation Layer	Isolation Adhesive	
11	Stiffener	Polyester	

Touch screen side view:



## 創爲精密材料股份有限公司

#### AMT PRODUCT STANDARD

Doc No:	AS-09532-A2	Doc Rev: 2.0
Title:	SPECIFICATIONS OF ANALOG RESISTIVE	Released:
	TOUCH SCREEN	Apr.6,2006
	Part Number: 9532 Rev.A	Page. 2 of 7

#### 1.3 Input Method and Activation Force

Input Method	Average Activation Force
1.6mm dia. Delrin stylus	0.10~0.70N
16mm dia. Silicon "finger"	0.10~0.80N

### 2. Typical Optical Characteristics

- 2.1 Visible Light Transmission: >80%
- 2.2 Haze: < 13%

### 3. Electrical Specifications

- 3.1 Operating Voltage: 5.5V or less
- 3.2 Contact current: 20mA (maximum)
- 3.3 Circuit close resistance:  $X:350\sim950\,\Omega$

 $Y:200\sim700\,\Omega$ 

3.4 Circuit open resistance:  $> 10M\Omega$  at 25VDC

3.5 Contact bounce: < 10ms

3.6 Linear Test : <1.5 %

3.7 Capacitance: 100nF(maximum)

3.8 Electrostatic Discharge Protection: (per EN 61000-4-2)

The touch screen withstands of 15KV air discharge and 8KV contact discharge.

#### 4. Linearity

#### 4.1 Linear Test Specification

Direction X: <1.5 %

Direction Y: <1.5 %

#### 4.2 Linearity Test

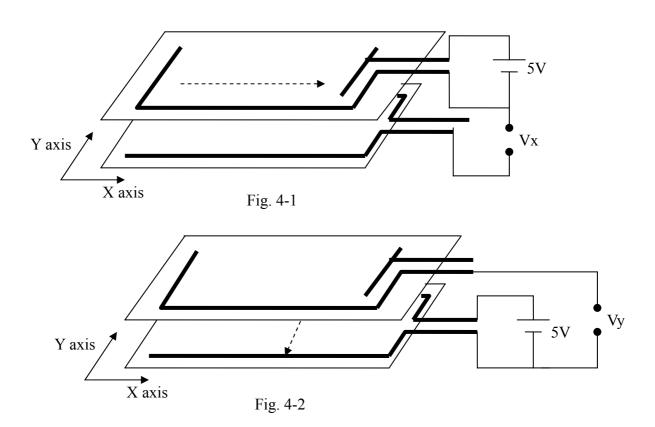
Apply voltage (DC5V) to upper (or lower) electrodes, output voltage Vx (see Fig.4-1) or Vy (see Fig.4-2) on the other electrodes is measured at every regular intervals.

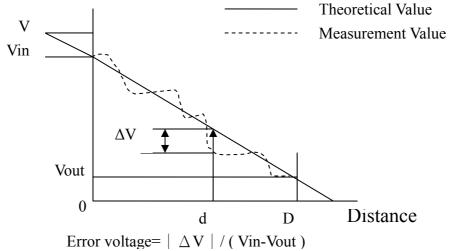
Linearity is the value of max. error voltage (see Fig. 4-3).

### 創爲精密材料股份有限公司

### AMT PRODUCT STANDARD

Doc No:	AS-09532-A2	Doc Rev: 2.0
Title:	SPECIFICATIONS OF ANALOG RESISTIVE	Released:
	TOUCH SCREEN	Apr.6,2006
	Part Number: 9532 Rev.A	Page. 3 of 7





Max. error voltage=  $|\Delta V max| / (Vin-Vout)$ 

Fig. 4-3

## 創爲精密材料股份有限公司

#### AMT PRODUCT STANDARD

Doc No:	AS-09532-A2	Doc Rev: 2.0
Title:	SPECIFICATIONS OF ANALOG RESISTIVE	Released:
	TOUCH SCREEN	Apr.6,2006
	Part Number: 9532 Rev.A	Page. 4 of 7

#### 5. Environment Specification

5.1 Operating Temperature  $-10^{\circ} \text{ C} \sim +60^{\circ} \text{ C}$ 

Humidity less than 80% RH

No dew condensation

5.2 Storage Temperature  $-40^{\circ} \text{ C} \sim +80^{\circ} \text{ C}$ 

at Ambient Humidity

### 6. Reliability Test

6.1 Exposure to high temperature

Touch panel is put into a test machine at the condition of 80 for 288 hours. Then it is left at the room temperature for 24 hours or more. The measurement must satisfy the following:

- Circuit close resistance: as Sec. 3.3

- Circuit open resistance: as Sec. 3.4

- Contact bounce: as Sec. 3.5

- Linearity test: as Sec. 3.6

#### 6.2 Exposure to low temperature

Touch panel is put into a test machine at the condition of -40 for 288 hours. Then it is left at the room temperature for 24 hours or more. The measurement must satisfy the following:

- Circuit close resistance: as Sec. 3.3

- Circuit open resistance: as Sec. 3.4

- Contact bounce: as Sec. 3.5

oc. us sec. s..

- Linearity test: as Sec. 3.6

## 創爲精密材料股份有限公司

#### AMT PRODUCT STANDARD

Doc No:	AS-09532-A2	Doc Rev: 2.0
Title:	SPECIFICATIONS OF ANALOG RESISTIVE	Released:
	TOUCH SCREEN	Apr.6,2006
	Part Number: 9532 Rev.A	Page. 5 of 7

#### 6.3 Exposure to constant temperature and humidity

Touch panel is put into a test machine at the condition of 60 , 90%RH for 288 hours. Then it is left at the room temperature for 24 hours or more. The measurement must satisfy the following:

- Circuit close resistance: as Sec. 3.3

- Circuit open resistance: as Sec. 3.4

- Contact bounce: as Sec. 3.5

- Linearity test: as Sec. 3.6

#### 6.4 Thermal Shock

Touch panel is put into a test machine at the condition of -40 for 30 minutes, and then 80 for 30 minutes. The process is repeated by 10 cycles. Then it is left at the room temperature for 24 hours or more. The measurement must satisfy the following:

- Circuit close resistance: as Sec. 3.3

- Circuit open resistance: as Sec. 3.4

- Contact bounce: as Sec. 3.5 - Linearity test: as Sec. 3.6

#### 7. Durability test:

#### 7.1 Finger touches

Touch panel is hit 10 millions times with a silicone rubber of R8 finger(see Fig.7-1), hitting rate is by 250g at 2 times per second. The measurement must satisfy the following:

- Circuit close resistance: as Sec. 3.3

- Circuit open resistance: as Sec. 3.4

- Contact bounce: as Sec. 3.5

-Linearity test: as Sec. 3.6

# 創爲精密材料股份有限公司

### AMT PRODUCT STANDARD

Doc No:	AS-09532-A2	Doc Rev: 2.0
Title:	SPECIFICATIONS OF ANALOG RESISTIVE	Released:
	TOUCH SCREEN	Apr.6,2006
	Part Number: 9532 Rev.A	Page. 6 of 7

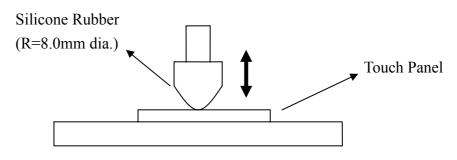


Fig. 7-1

### 7.2 Stylus writing

Touch panel is drawn by R0.8 Derlin stylus pen, at 250g forces, repeat one inch by 200K times(see Fig.7-2). The measurement must satisfy the following:

- Circuit close resistance: as Sec. 3.3

- Circuit open resistance: as Sec. 3.4

- Contact bounce: as Sec. 3.5

- Linearity test: as Sec. 3.6

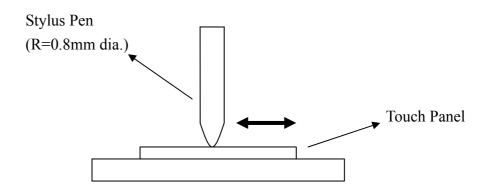


Fig. 7-2

## 創爲精密材料股份有限公司

### AMT PRODUCT STANDARD

Doc No:	AS-09532-A2	Doc Rev: 2.0
Title:	SPECIFICATIONS OF ANALOG RESISTIVE	Released:
	TOUCH SCREEN	Apr.6,2006
	Part Number: 9532 Rev.A	Page. 7 of 7

### 8. Optical Performance

- 8.1 Optical inspection method and optical defect standards refer to AMT document. A001updated version; "Touch Screen Optical Quality Standard."
- 8.2 Outside to Viewing Area: any optical defected in this area need to be ignored if no effected to touch screen function.

#### 9. Others

- 9.1 Always store the touch screen in its original shipping container under normal conditions(20~25°C ≤65%RH)
- 9.2 This part is RoHS compliant.